

January 22, 2024 | #24-0122

## **Performance Test**

## Model 6832 Benchtop Ionizing Blower

Product	Model 6832 Benchtop Ionizer
Performance Test	Per Simco-Ion Internal Test Method
Test Conditions	
Test Equipment	Simco-Ion Charge Plate Monitor Model 280A (S/N 66176)
Test Environment	24°C, 39% RH
Test Unit Fan Speeds	4 Fan Speeds - Low, Med-Low, Med-High, High
Distance from Test Unit to CPM	6", 12", 18", 24"

The Simco-Ion Model 6832 Benchtop Ionizing Blower was tested at all four fan speed settings using an internal Simco-Ion test procedure designed for smaller blowers that are frequently used for in-tool applications. The test procedure is identical to ANSI/ESD STM3.1, however the test points on are 6" centers instead of 12" to better show coverage of intool blowers. Figures 1-4 show the measured Discharge Times, and Figures 5-8 shows the measured Offset Voltage Data below.

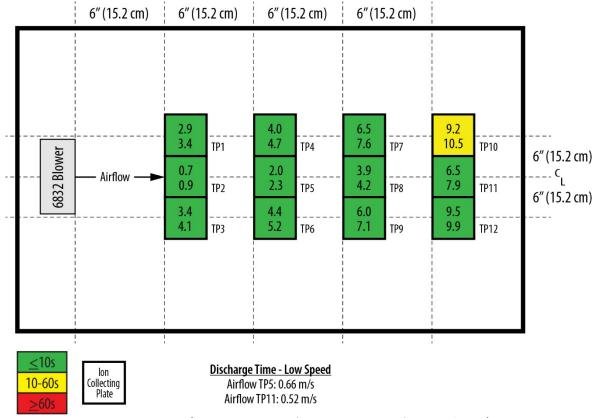


Figure 1. Discharge Time Data (±1000V to ±100V) – Low Speed

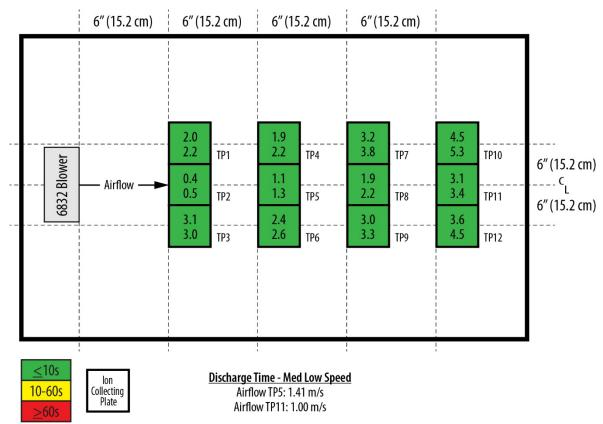


Figure 2. Discharge Time Data (±1000V to ±100V) – Medium-Low Speed

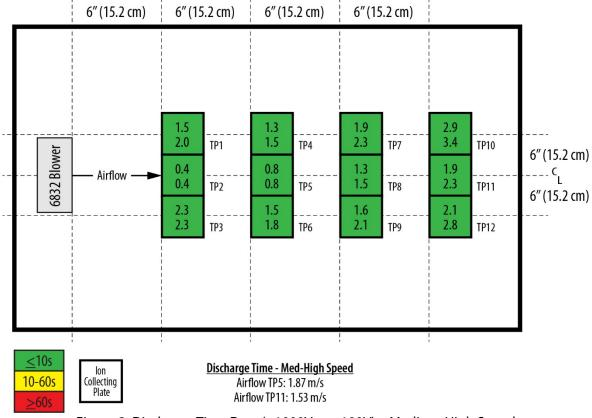


Figure 3. Discharge Time Data (±1000V to ±100V) – Medium-High Speed

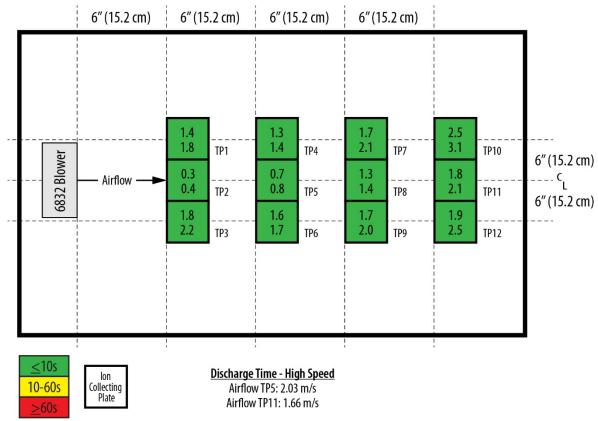


Figure 4. Discharge Time Data (±1000V to ±100V) – High Speed

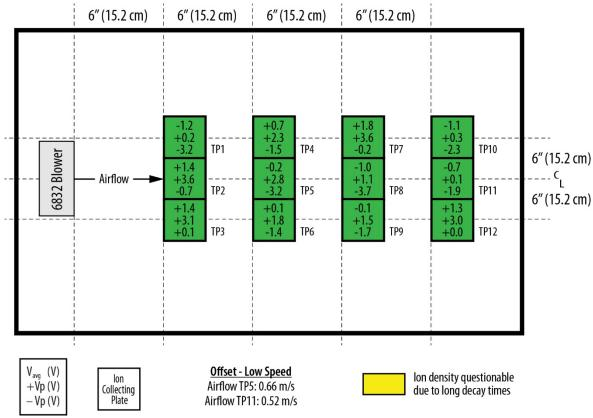


Figure 5. Offset Voltage Data - Low Speed

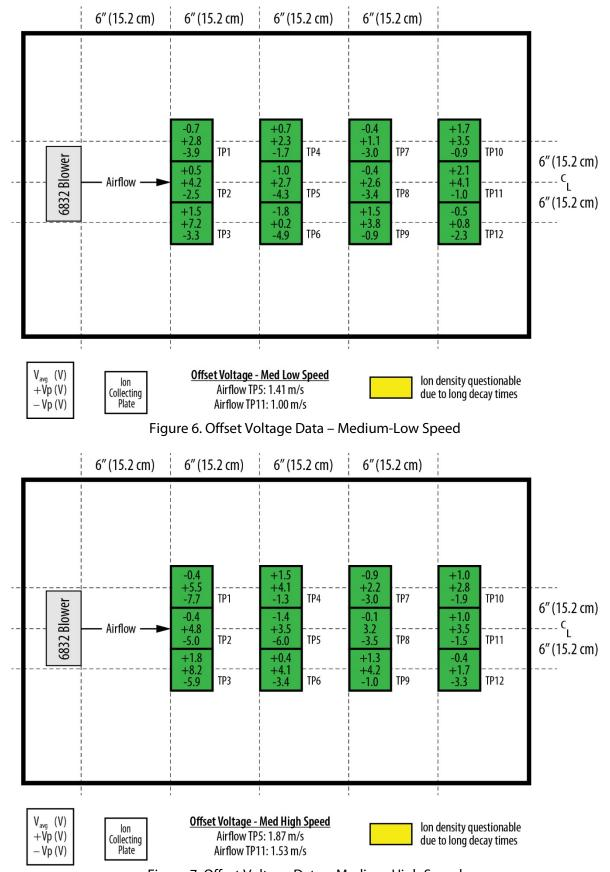


Figure 7. Offset Voltage Data – Medium-High Speed

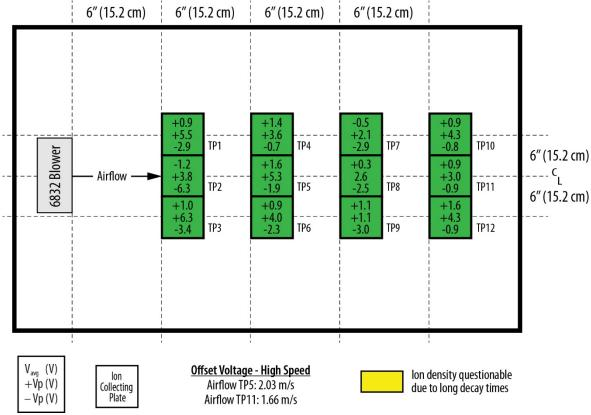
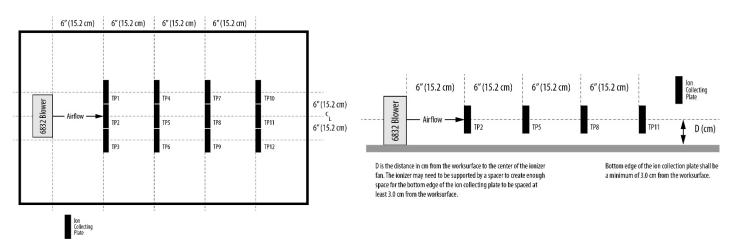


Figure 8. Offset Voltage Data - High Speed

## **Test Diagram Schematics**



If you have any questions or need assistance, please contact Customer Service.