

Static Attraction in Medical Plastics Manufacturing

The Primary Cause of Particle Contamination

Static attraction, as a root cause, is responsible for the vast majority of particle contamination yield losses experienced in many medical device manufacturing operations. The medical devices include catheters, stents, optical lenses, IVs, syringes, hip/knee replacements, pacemakers, blood filters and vials, breast implants and other implantable devices, etc., etc. – essentially all plastic or insulative devices in medical applications. This article summarizes recent studies across several companies manufacturing these types of plastic medical devices – that had led to substantial yield improvements when the electrostatic attraction (ESA) problems were eliminated.

These studies point to the fact that static attraction is usually the overwhelming major contributor in contamination yield losses during the manufacturing of these devices – in many cases, the contamination yield losses were determined to be virtually 100% caused by static attraction. Addressing particle contamination losses by implementing a "cleaner" clean room (a much costlier approach) did not provide anywhere near the level of yield improvement provided by eliminating the static attraction contribution!

(In the semiconductor manufacturing industry, yield losses resulting from increased particle contamination on semiconductor wafers due to the effects of ESA are well documented. If ionization techniques are not implemented properly, yield losses are quite common.)

The Generation of Static Charge

Static charge generation can occur when two different materials slide against each other and then separate.

As shown above, after the separation has occurred, one side has charged positively, and the other side has charged negatively. (These two oppositely-charged sides will now tend to attract each other – and this is how "static cling" originates.) Charged conductive materials (such as metals) can be grounded to remove their charge. However, insulative materials such as plastics, glass, ceramics, etc. (good electrical insulators) cannot be grounded to eliminate their charge buildup. For these insulators, the charge resides on the surface. It can only be eliminated by bringing the opposite polarity charge to its surface through the air via ionization, which will be reviewed later in this article.

Charging of Plastic Devices during Manufacturing

The basic issue we are frequently observing in the medical plastics manufacturing industry is simple. When the plastic devices are contacted, rubbed, handled, etc.

they generate tremendous static charges. It is common to have plastic materials charge into the tens of thousands of volts (10-20 kV is typical) during such "triboelectric" charging (i.e., charging resulting from friction). In the case of stents and catheters, for example, in addition to handling and contact with operating personnel, charge generating operations include heating/cooling of the tubes, stretching or ballooning, and laser welding, to name only a few.


When these products are charged to those thousands of volts levels, they attract more particles to their surface than their non-charged counterparts. All of that is common knowledge. However, the studies we have concluded recently clearly point to the fact that static attraction is usually the overwhelming major contributor in contamination yield losses during the manufacturing of these devices. When charges were removed from the plastic devices and the surrounding particles (via ionization) - in the manufacturing areas in these facilities - the vast majority of their contamination yield losses were removed with them, and the resulting positive financial impact was invariably substantial.

Case Studies – The Effect of Static Charge on Particle Contamination


In this section, we guide the reader through one of our typical engineering studies that we have performed repeatedly at facilities to determine the correlation between their particle contamination yield losses and the charging of their devices through the manufacturing process steps. Initially, we worked with local staff to standardize how we would quantify the number of particles on the product (visual determination, optical equipment determination, etc.). Then, a series of technical experiments were conducted to determine the percentage of their current particle contamination to the effects of static attraction. In our case study here (catheter manufacturer), we determined the following:

- We first methodically measured the static charge levels on the catheters as they moved through all the various process steps – observing the tubes routinely charging from 5-20 kV all along the way. The average charge on the catheters was 12 kV.
- 2. The number of "killer" particles on the surface of the unformed catheter tubing material as it came out of its initial packaging was observed and recorded (i.e., particles that are larger than the allowable size and result in the scrapping of the product). There was no static charge on the tube.
- 3. We placed the uncharged tubes into the local air environment (Class 100,000 cleanroom). We waited for 30 minutes (typical start to finish time for the entire manufacturing process to take place for the devices) to determine how many killer particles landed on the tubes naturally.
- 4. We placed the uncharged tubes in moving airflows (near fans, etc.) to see if increased particle contamination would take place.
- 5. We placed the uncharged tubes 1/2 inch away from typical work surfaces throughout the facility for a 5-second timeframe.
- 6. Summarizing the results described in #2-5 above, we observed negligible particle contamination on the tubes if they were uncharged. However, as is the case in all of the facilities we have been into along this front, dramatically different results are observed when we allowed the plastic device to become statically charged, as detailed in our continuing case study below.
- 7. When we charged the tube to 12 kV (i.e., the typical charge on the catheters during routine

- manufacturing processes) and suspended it similarly as before with the uncharged tube in the same local air environment (waiting 30 minutes), we observed approximately ten times the number of killer particles. (Incidentally, this number is quite consistent with published studies in the semiconductor industry.) In this case, the charged tube accumulated particles at a ten times rate versus the uncharged tube just sitting there in mid-air.
- 8. We placed the charged tube (12 kV) similarly as before 1/2 inch away from typical surfaces throughout the facility for 5 seconds and observed approximately 30 times the number of killer particles.
- 9. Our conclusions at this facility were quite similar to all of the facilities where we have done these studies virtually 100% of the particle contamination yield losses are coming from static attraction root causes! Photos of some of the catheters used in the previous study are shown below underscoring the difference in particle contamination between charged and uncharged catheters.




Uncharged Catheter – 30 min in air




Charged Catheter – 30 min in air





Uncharged Catheter – 1/2" from surface



Charged Catheter – 1/2" from surface

As predicted by the studies above, facilities that implemented ionization systems to maintain constant low charge levels on both their plastic devices and (just as importantly) the surrounding airborne and surface particles, realized substantial yield improvements. Summing up the results of the many studies we have done in the medical industry over the past few years, we have noticed that their particle contamination yield losses (initially without ionization) ranged between 3-15% typically. In all those facilities where ionization was implemented to remove the charging issues, we observed those yield losses reduced virtually to 0% to 1.5%. (Before reviewing which type of ionization systems work best in these environments, an ionization overview is given below.)

Ionization Overview

Air ionization is the most effective method of eliminating static charges on non-conductive materials and isolated conductors. Air ionizers generate large quantities of positive and negative ions in the surrounding atmosphere, which serve as mobile carriers of charge into the air. As ions flow through the air, they are attracted to oppositely charged particles and

surfaces. The neutralization of charged surfaces can be rapidly achieved through the process.

Air ionization may be performed using electrical ionizers, which generate ions in a process known as corona discharge. Electrical ionizers generate air ions through this process by intensifying an electric field around a sharp point until it overcomes the dielectric strength of the surrounding air. Negative corona occurs when electrons are flowing from the electrode into the surrounding air. Positive corona occurs as a result of the flow of electrons from the air molecules into the electrode.

Ionization Systems

Armed with results in the "Case Studies" section earlier – where the majority of particles on the plastic catheters were caused by ESA, the next logical step to eliminate or reduce particle contamination was to insure the plastic devices did not become charged during handling and processing. We have found that local ionizers (such as overhead fans, ionizing bars, etc.) – although effective in reducing yield losses substantially – only keep the plastic devices at zero charge at those local places. We find the devices are routinely highly charged elsewhere in the facility (consequently attracting particles in those unprotected locations).



Local Ionization

We have found that many times the best coverage can be provided by complete room ionization systems for many applications.





Room System Ionization (Ceiling Grid)



Room System Ionization (100% Coverage)

With the room system in place, the devices (catheters, etc.) stay uncharged in all locations in the room. In our case studies, we have found that substantial local ionization can still result in charged devices (in between local ionizers) up to 70% of the time during manufacturing! Room systems reduced that 70% to virtually zero.

Perhaps even more importantly, the ceiling grid roomsystem approach eliminates charges on all the particles in the room – even particles in the environment up to the ceiling and work surfaces in general. This has a major impact on reducing the particle attraction force to the devices – and subsequently can result in even less particle contamination than local ionization alone.

Summary

Static attraction, as a root cause, is responsible for the vast majority of particle contamination yield losses experienced in many medical device manufacturing operations. We have found that most medical product

manufacturers have not been aware of the huge extent that static attraction contributes to their contamination-based yield losses. Typical particle counts on these plastic products increase at least 10-30 times when the product is charged during routine processing. Room ionization systems have been proven to be great implementations to eliminate these yield losses caused by electrostatic attraction, providing eye-opening, immediate returns on investment (ROI).

References

- 1. M. Inoue et al., "Aerosol Deposition on Wafers," IES Proceedings, 34th Annual Technical Meeting, 1988.
- 2. R.P. Donovan, "Particle Control for Semiconductor Manufacturing," New York: Marcel Decker Inc., 1990.
- 3. Frank Curran, MS thesis, "The Effects of Static Charge on Silicon Wafers in the Semiconductor Industry," The Engineering Council of England, Nov. 1997.
- 4. L.B. Levit et al., "Contamination Control in Semiconductor Manufacturing," Proceedings of SEMICON Taiwan, Taipei, Taiwan, Sept. 1999.
- 5. L.B. Levit, T.M. Hanley, F. Curran, "Watch Out For Electrostatic Attraction," Solid State Technology, June 2000.
- 6. M. Harrison, "Evaluation of Electrostatic Charges on Aerosol Particle Attractiveness to Silicon Wafers in Class-1 Cleanrooms," Journal of the IEST, Jul/Aug. 1999.
- 7. L.B. Levit, A. Steinman, "Investigating Static Charge Issues in Photolithography Areas," MICRO, June 2000.
- 8. M. Yost et al., "Electrostatic Attraction and Particle Control," Microcontamination 4, no. 6 (1986).
- 9. R.J. Peirce, "CDM ESD Failure modes in the Semiconductor Industry," Solid State Technology, May 2007
- 10. J. Gorczyca, B. Williford, R.J. Peirce, "Evolution of Clean Room Ionization," Evaluation Engineering, Nov. 2007

About the Author

Roger J. Peirce is Director of Technical Services for Simco-Ion Technology Group, an ITW Company. Previously, he provided ESD and ESA consulting services for the prior 20 years for ESD Technical Services – a consulting company he founded in 1986. Over that timeframe, provided consulting services in over 2,000 facilities. He co-founded Voyager Technologies in 1983 to design innovative ESD test equipment and started his 13-year career at Bell Labs in Murray Hill, NJ, in 1970.



© 2020 Simco-lon All rights reserved.

Simco-Ion, Technology

1141 Harbor Bay Pkwy, Ste 201 Alameda, CA 94502 Tel: +1 800.367.2452 (in USA) Tel: +1 510.217.0600 ioninfo@simco-ion.com www.simco-ion.com

